JCHRW3A5/6/7/8 Remote Controller User Manual

01 Product Info



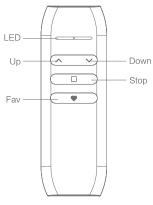


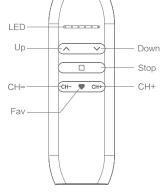
JCHR35W3A5

JCHR35W3A6



a.Front





JCHR35W3A5 Single channel remote controller

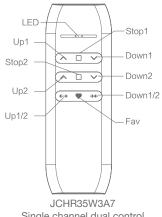
JCHR35W3A6 6-channel remote controller



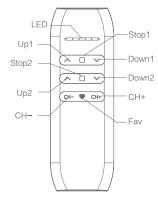


JCHR35W3A7

JCHR35W3A8

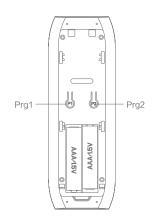


Single channel dual control remote controller



JCHR35W3A8 6-channel dual control remote controller





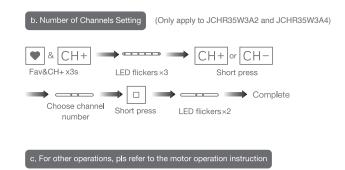
05 Instruction

a. Prohibit Dual-key Operation



② Repeat the above, dual-key operation activated

Note: When dual-key operation prohibited, these programming setting functions are not allowed, such as limits setting.



03 Parameters(more info please refer to the nameplate)

Electricial Specification	Standard
Battery Type	AAA battery*2
Working Temperature	-10℃-50℃
Radio Frequency	433.92M±100KHz
Transmit Distance	>=30m indoor

04 Caution!

- 1. The transmitter should not be exposed to moisture or impact, so as not to affect its life
- 2.During use, when the remote control distance is significantly shorter or less sensitive, please check whether the battery needs to be replaced.
- 3. When the battery voltage is too low, orange LED flickers when you press button, indicating to replace battery.
- 4.PIs properly dispose of used batteries according to the local garbage classification and recycling policy.